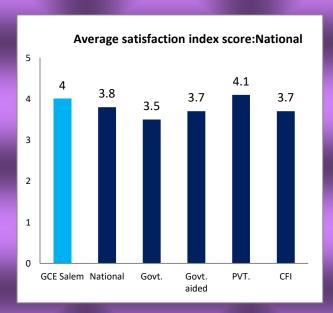
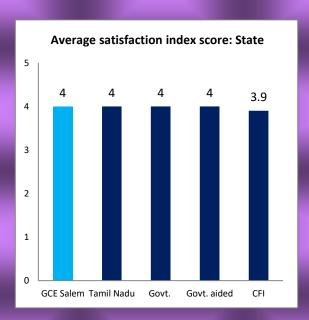

Government College of Engineering, Salem-Tamil Nadu

- GCE Salem's satisfaction index score (4) exceeds the national average (3.8) for TEQIP-II institutions by 4% points.
- GCE Salem's satisfaction index score (4) is equal to the state average (4) for TEQIP-II institutes.
- Faculties at GCE Salem are the most satisfied.
- Non-teaching staff are the least satisfied.



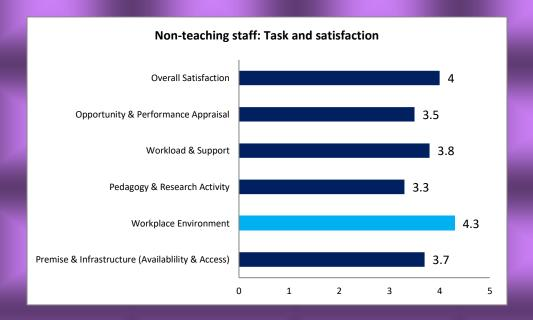






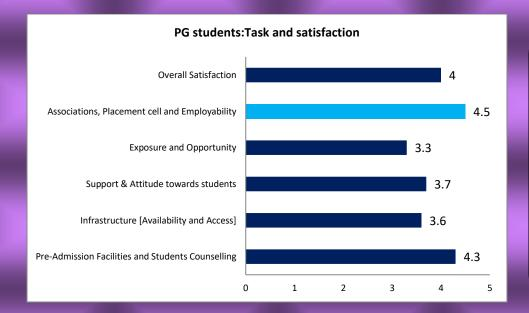
Faculty were asked to rate their satisfaction level. The key findings are:

- Faculty in general are very satisfied (score=4.1).
- Amongst various parameters the top scoring satisfaction goes to opportunities and performance appraisal (satisfaction score 90%).



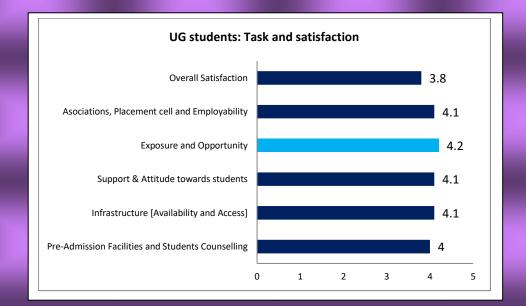
Non- teaching staff were asked to rate their satisfaction level. The key findings are:

- Non- teaching staff in general are satisfied (score=3.8).
- Amongst various parameters the top scoring satisfaction goes to workplace environment (satisfaction score 86%).



PG students were asked to rate their satisfaction level. The key findings are:

- PG students in general are satisfied (score=3.9).
- Amongst various parameters the top scoring satisfaction goes to associations, placement cell and employability (satisfaction score 90%).



UG students were asked to rate their satisfaction level. The key findings are:

- UG students in general are satisfied (score=4).
- Amongst various parameters the top scoring satisfaction goes to exposure and opportunity (satisfaction score 84%).